RTI Connext Core Libraries

Extensible Types Guide

Version 7.3.0



© 2012-2024 Real-Time Innovations, Inc. All rights reserved. April 2024.

Trademarks

RTI, Real-Time Innovations, Connext, Connext Drive, NDDS, the RTI logo, 1RTI and the phrase, "Your Systems. Working as one." are registered trademarks, trademarks or service marks of Real-Time Innovations, Inc. All other trademarks belong to their respective owners.

Copy and Use Restrictions

No part of this publication may be reproduced, stored in a retrieval system, or transmitted in any form (including electronic, mechanical, photocopy, and facsimile) without the prior written permission of Real-Time Innovations, Inc. The software described in this document is furnished solely under and subject to RTI's standard terms and conditions available at https://www.rti.com/terms and in accordance with your License Acknowledgement Certificate (LAC) and Maintenance and Support Certificate (MSC), except to the extent otherwise accepted in writing by a corporate officer of RTI.

Third-Party Software

RTI software may contain independent, third-party software or code that are subject to third-party license terms and conditions, including open source license terms and conditions. Copies of applicable third-party licenses and notices are located at <u>community.rti.com/documentation</u>. IT IS YOUR RESPONSIBILITY TO ENSURE THAT YOUR USE OF THIRD-PARTY SOFTWARE COMPLIES WITH THE CORRESPONDING THIRD-PARTY LICENSE TERMS AND CONDITIONS.

Notices

Deprecations and Removals

Any deprecations or removals noted in this document serve as notice under the Real-Time Innovations, Inc. Maintenance Policy #4220 and/or any other agreements by and between RTI and customer regarding maintenance and support of RTI's software.

Deprecated means that the item is still supported in the release, but will be removed in a future release. *Removed* means that the item is discontinued or no longer supported. By specifying that an item is deprecated in a release, RTI hereby provides customer notice that RTI reserves the right after one year from the date of such release and, with or without further notice, to immediately terminate maintenance (including without limitation, providing updates and upgrades) for the item, and no longer support the item, in a future release.

Technical Support

Real-Time Innovations, Inc. 232 E. Java Drive Sunnyvale, CA 94089 Phone: (408) 990-7444 Email: <u>support@rti.com</u> Website: <u>https://support.rti.com/</u>

Contents

Chapter 1 Extensible Types	1
Chapter 2 Type Safety and System Evolution	
2.1 Defining Extensible Types	5
2.1.1 @id Annotation	6
2.1.2 @hashid Annotation	7
2.1.3 @autoid Annotation	. 8
2.2 Verifying Type Consistency: Type Assignability	8
2.3 Type-Consistency Enforcement	11
2.3.1 Rules For Type-Consistency Enforcement	14
2.3.2 Prevent Type Widening	14
2.3.3 Type Assignability Properties	. 16
2.4 Verifying Sample Consistency: Sample Assignability	18
2.5 Notification of Inconsistencies: INCONSISTENT_TOPIC Status	20
2.6 Built-in Topics	20
Chapter 3 Type System Enhancements	
3.1 Structure Inheritance	21
3.2 Optional Members	. 22
3.2.1 Defining Optional Members	22
3.2.2 Using Optional Members in an Application	23
3.3 Default Value	. 31
3.3.1 @default annotation	. 32
3.3.2 @default_literal annotation	. 35
3.4 Ranges	35
3.4.1 Restrictions	36
Chapter 4 Data Representation	
4.1 Configuring the CDR	37

4.1.1 @data_representation annotation	37
4.2 Extended CDR (encoding version 1)	38
4.3 Extended CDR (encoding version 2)	39
4.4 Choosing the Right Data Representation	40
4.5 Extensible Types Compliance Mask	40
4.5.1 Setting the Mask for Specific Connext Endpoints	43
Chapter 5 Type Representation	
5.1 TypeObject and TypeCode Type Representation	45
5.1.1 TypeObject Resource Limits	46
5.2 XML and XSD Type Representations	47
Chapter 6 TypeCode API Changes	48
Chapter 7 DynamicData API	49
Chapter 8 ContentFilteredTopics	50
Chapter 9 RTI Spy	
9.1 Type Version Discrimination	52
Chapter 10 Compatibility with Previous Releases	53

Chapter 1 Extensible Types

This release of *Connext* includes partial support for the <u>OMG 'Extensible and Dynamic Topic</u> <u>Types for DDS' specification, version 1.3</u> from the Object Management Group. This support allows systems to define data types in a more flexible way, and to evolve data types over time without giving up portability, interoperability, or the expressiveness of the DDS type system.

Specifically, these are supported:

- Type definitions are now checked as part of the *Connext* discovery process to ensure that *DataReaders* will not deserialize the data sent to them incorrectly.
- Type definitions need not match exactly between a *DataWriter* and its matching *DataReaders*. For example, a *DataWriter* may publish a subclass while a *DataReader* subscribes to a superclass, or a new version of a component may add a field to a preexisting data type.
- Data-type designers can annotate type definitions to indicate the degree of flexibility allowed when the middleware enforces type consistency.
- Type members can be declared as optional, allowing applications to set or omit them in every published sample.
- QoS policies DataRepresentationQosPolicy and TypeConsistencyEnforcementQosPolicy.
- The following standard builtin-annotations that are described in the <u>OMG 'Extensible and</u> <u>Dynamic Topic Types for DDS' specification, version 1.3</u> are supported: @value, @id,
 @hashid, @autoid, @external, @extensibility, @appendable, @mutable, @final, @key,
 @optional, @nested, @default_nested, @topic, @default_literal, @data_representation.
 (In *Connext*, you can use either @data_representation or @allowed_data_representation.)
 For a complete list of supported built-in annotations, including RTI-specific annotations, see *Using Builtin Annotations* chapter in the <u>RTI Connext Core Libraries User's Manual</u>.
- Standard syntax to apply annotations.

• The following fixed-width integer types introduced in Interface Definition Language (IDL) 4.2, shown here with their old type names:

IDL 4.2	Old Type Name
int16	short
int32	long
int64	long long
uint16	unsigned short
uint32	unsigned long
uint64	unsigned long long

Note: You can continue to use the old type names; however, it is preferable to use the new type names because they make the value range explicit.

- Custom annotation definition in IDL. Custom annotations can be defined in IDL, although they are ignored by the middleware (i.e., they will not be part of the typeobject).
- TypeObject v1.
- Extended Common Data Representation (CDR) encoding version 1 and 2.
- The above features are supported in the RTI core middleware in all programming languages except Ada.

The following Extensible Types features are not supported:

- These types: BitMask, BitSet, Map.
- Fixed-width integer types int8 and uint8 are not fully supported, both are always mapped to octets on the wire. However, some language bindings offer support for these types; following is the support by language:
 - In Java, both uint8 and int8 map to a byte, which is signed.
 - In .NET, uint8 maps to byte, and int8 maps to a sbyte, which is signed.
 - In Python, uint8 maps to idl.uint8, and int8 maps to idl.int8, which are subtypes of the built-in int type.
 - In Modern C++, uint8 maps to uint8_t, and int8 maps to int8_t.
 - In C and Traditional C++, uint8 maps to DDS_UInt8, and int8 maps to DDS_Int8.

- Union inheritance
- Custom annotation definition in IDL. Custom annotations can be defined in IDL, although they are ignored by the middleware (i.e., they will not be part of the typeobject).
- TypeObject v2.
- Builtin TypeLookup service.
- The following builtin-annotations can be defined in IDL, although they will be ignored by the middleware (i.e., they will not be part of the typeobject): verbatim, must_understand, bit_bound, non_serialized, oneway, position, try_construct.
- XML data representation (XML *type* representation is supported).
- Dynamic language binding compliant with the Extensible Types specification: DynamicType and DynamicData (see DynamicData API (Chapter 7 on page 49)).
- The type member in PublicationBuiltinTopicData and SubscriptionBuiltinTopicData.
- Association of a topic to multiple types within a single DomainParticipant

To see a demonstration of Extensible Types, run *RTI Shapes Demo*, which can publish and subscribe to two different data types: the "Shape" type or the "Shape Extended" type. If you don't have *Shapes Demo* installed already, you can download it from https://www.rti.com/free-trial/shapes-demo. If you are not already familiar with how to start *Shapes Demo*, please see the *Shapes Demo User's Manual*.

Besides RTI Shapes Demo, several other RTI components include partial support for Extensible Types.

Chapter 2 Type Safety and System Evolution

In some cases, it is desirable for types to evolve without breaking interoperability with deployed components already using those types. For example:

- A new set of applications to be integrated into an existing system may want to introduce additional fields into a structure, or create extended types using inheritance. These new fields can be safely ignored by already deployed applications, but applications that do understand the new fields can benefit from their presence.
- A new set of applications to be integrated into an existing system may want to increase the maximum size of some sequence or string in a Type. Existing applications can receive data samples from these new applications as long as the actual number of elements (or length of the strings) in the received data sample does not exceed what the receiving applications expect. If a received data sample exceeds the limits expected by the receiving application, then the sample can be safely ignored (filtered out) by the receiver.

To support use cases such as the above, the type system introduces the concept of appendable and mutable types. A type may be final, appendable, or mutable:

- **Final**: The type's range of possible data values is strictly defined. In particular, it is not possible to add elements to members of a collection or aggregated types while maintaining type assignability.
- **Appendable:** Two types, where one contains all of the elements/members of the other plus additional elements/members appended to the end, may remain assignable.
- **Mutable:** Two types may differ from one another with the addition, removal, and/or transposition of elements/members while remaining assignable.

For example, suppose you have:

```
struct A {
    @id(10) int32 a;
    @id(20) int32 b;
    @id(30) int32 c;
}
```

and

```
struct B {
    @id(20) int32 b;
    @id(10) int32 a;
    @id(40) int32 x;
}
```

In this case, if a *DataWriter* writes [1, 2, 3], the *DataReader* will receive [2, 1, 0] (because 0 is the default value of x, which doesn't exist in A's sample).

The type being written and the type(s) being read may differ—maybe because the writing and reading applications have different needs, or maybe because the system and its data design have evolved across versions. Whatever the reason, the databus must detect the differences and mediate them appropriately. This process has several steps:

- 1. Define what degree of difference is acceptable for a given type.
- 2. Express your intention for compatibility at run time.
- 3. Verify that the data can be safely converted.

At run time, the databus will compare the types it finds with the contracts you specified.

2.1 Defining Extensible Types

A type's kind of extensibility is applied with the **Extensibility** annotations seen in Table 2.1 Extensibility Annotations. If you do not specify any particular extensibility, the default is appendable.

Table 2.1 Extensibility Annotations

```
@final
            struct MyFinalType {
                int32 x;
            };
            @appendable
            struct MyAppendableType {
                int32 x;
IDL
            };
            @mutable
            struct MyMutableType {
                int32 x;
            };
            <struct name="MyFinalType" extensibility="final">
               <member name="x" type="int32"/>
            </struct>
            <struct name="MyAppendableType" extensibility="appendable">
                <member name="x" type="int32"/>
XML
            </struct>
            <struct name="MyMutableType" extensibility="mutable">
                <member name="x" type="int32"/>
            </struct>
            <xsd:complexType name="MyFinalType">
                <xsd:sequence>
                   <xsd:element name="x" minOccurs="1" maxOccurs="1" type="xsd:int"/>
                </xsd:sequence>
            </xsd:complexType>
            <!-- @struct true -->
            <!-- @extensibility final -->
            <xsd:complexType name="MyAppendableType">
                <xsd:sequence>
                    <rpre><xsd:element name="x" minOccurs="1" maxOccurs="1" type="xsd:int"/>
                </xsd:sequence>
XSD
            </xsd:complexType>
            <!-- @struct true -->
            <!-- @extensibility appendable -->
            <xsd:complexType name="MyMutableType">
                <xsd:sequence>
                    <xsd:element name="x" minOccurs="1" maxOccurs="1" type="xsd:int"/>
                </xsd:sequence>
            </xsd:complexType>
            <!-- @struct true -->
            <!-- @extensibility mutable -->
```

Members IDs can be set using the optional @id, @hashid, and @autoid annotations.

2.1.1 @id Annotation

The @id annotation allows assigning a 32-bit integer identifier to an element, with the underlying assumption that an identifier should be unique inside its scope of application.

For example:

IDL	<pre>struct MyType { @id(10) int32 x; @id(20) int32 y; };</pre>
XML	<struct name="MyType"></struct>
XSD	<pre><xsd:complextype name="MyType"> <xsd:sequence> <xsd:element maxoccurs="1" minoccurs="1" name="x" type="xsd:int"></xsd:element> <!-- @id 10--> <xsd:element maxoccurs="1" minoccurs="1" name="y" type="xsd:int"></xsd:element> <!-- @id 20--> </xsd:sequence> </xsd:complextype></pre>

When not specified, the ID of a member is one plus the ID of the previous one. The first member has ID 0 by default.

```
struct MyType {
    int32 a;
    int32 b;
    @id(100) int32 c;
    int32 d;
};
```

The IDs of 'a', 'b', 'c' and 'd' are 0, 1, 100 and 101.

Member IDs must have a value in the interval [0, 268435455]. The wire representation of mutable or optional members with IDs in the range [0,16128] is more efficient than the wire representation of member IDs in the range [16129, 268435455]. Consequently, the use of IDs in the range [0,16128] is recommended (see Data Representation (Chapter 4 on page 37) for additional details).

2.1.2 @hashid Annotation

The @hashid annotation provides the value to hash to generate the member ID. If the annotation is used without any parameter or with the empty string as a value then the Member ID will be the hash of the member name.

IDL	<pre>struct HashIdStruct { @hashid("hash_text") int32 data;</pre>	
XML	<struct name="HashIdStruct"> <member hashid="hash_text" name="data" type="int32"></member> <member name="data2" type="int32"></member> </struct>	
XSD	<pre><xsd:complextype name="HashIdStruct"> <xsd:sequence> <xsd:element maxoccurs="1" minoccurs="1" name="data" type="xsd:int"></xsd:element> <!-- @hashid hash_text--> <xsd:element maxoccurs="1" minoccurs="1" name="data2" type="xsd:int"></xsd:element> </xsd:sequence> </xsd:complextype></pre>	

2.1.3 @autoid Annotation

The @autoid annotation can be applied to modules, structs, or valuetypes and allows you indicate how the identifiers are going to be set for its members.

The values allowed are:

- @autoid(sequential): The next identifier should be computed by incrementing the previous one
- @autoid(hash) or @autoid: Indicates that the identifiers should be computed with a hashing algorithm based on the name of the member.

If no annotation is specified, the values will be sequential. The @autoid notation is not supported in XSD when applied to modules.

```
@autoid
           struct AutoIdStruct{
               int32 data;
IDL
               int32 data2;
           };
           <struct name= "AutoIdStruct" autoid="hash">
             <member name="data" type="int32"/>
XML
             <member name="data2" type="int32"/>
           </struct>
           <xsd:complexType name= "AutoIdStruct">
               <xsd:sequence>
                   <xsd:element name="data" minOccurs="1" maxOccurs="1" type="xsd:int"/>
                   <!-- @hashid -->
                   <xsd:element name="data2" minOccurs="1" maxOccurs="1" type="xsd:int"/>
XSD
                   <!-- @hashid -->
             </xsd:sequence>
           </xsd:complexType>
            <!-- @struct true -->
           <!-- @autoid hash-->
```

2.2 Verifying Type Consistency: Type Assignability

Connext determines if a *DataWriter* and a *DataReader* can communicate by comparing the structure of their topic types.

In *Connext* releases before 5.0.0, the topic types were represented and propagated on the wire using TypeCodes. The Extensible Types specification introduces TypeObjects as the wire representation for a type.

To maintain backward compatibility, *Connext* can be configured to propagate both TypeCodes *and* TypeObjects. However, type comparison is only supported with TypeObjects.

Depending on the value for extensibility annotation used when the type is defined, *Connext* will use a different set of rules to determine if matching shall occur.

If the type extensibility is final, the types will be assignable if they don't add or remove any elements. If they are declared as appendable, one type can have more fields at the end as long as they are not keys.

If the type extensibility is mutable, a type can add, remove or shuffle members in at any position, as long as:

- The type does not add or remove key members
- Members that have the same name also have the same ID, and members that have the same ID also have the same name. (It is possible to change this behavior, see 2.3 Type-Consistency Enforcement on page 11.)

For example, in Table 2.2 Mutable Types Example 1 the middleware can assign MyMutableType1 to or from MyMutableType2, but not to or from MyMutableType3.

Table 2.2 Mutable Types Example 1

<pre>@mutable struct MyMutableType1 { int32 x; int32 y; }</pre>	<pre>@mutable struct MyMutableType2 { @id(1) int32 y; @id(2) int32 z; @id(0) int32 x; }</pre>	<pre>@mutable struct MyMutableType3 { int32 y; @key int32 z; int32 x; }</pre>
Note: If you do not explicitly declare member IDs, they are assigned automatically starting with 0.	MyMutableType1 and MyMutableType2 can be assigned to each other.	MyMutableType3 has two issues: The member IDs x and y do not match those of MyMut- ableType1. For example, the member ID of x is 0 in MyMut- ableType1 but 2 in MyMutableType3. MyMutableType3 has an extra key member (z).

The type of a member in a mutable type can also change if the new type is assignable. For example, in Table 2.3 Mutable Types Example 2, MyMutableType4 is assignable to or from MyMutableType5 but not to or from MyMutableType6.

Table 2.3 Mutable Types Example 2

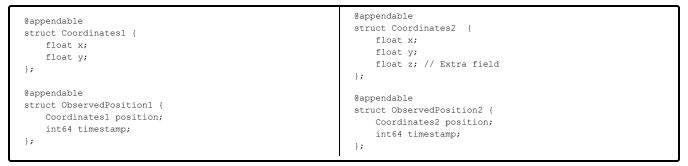
```
@mutable
                                            struct
                                                                                   @mutable
                                            NestedMutableType2 {
@mutable
                                                                                   struct NestedMutableType3 {
                                                @id(20) int16 b;
struct NestedMutableType1 {
                                                                                      @id(20) int16 b;
                                                @id(10) int32 a;
    @id(10) int32 a;
                                                                                       @id(10) int16 a;
                                            };
                                                                                   };
                                            struct
struct NestedAppendableType1 {
                                                                                   struct NestedAppendableType3 {
                                            NestedAppendableType2 {
    string text;
                                                                                      string title;
                                               string text;
};
                                                                                       string text;
                                                string title;
                                                                                   };
                                            };
@mutable
                                                                                   @mutable
struct MyMutableType4 {
                                            @mutable
   NestedMutableType1 m1;
                                                                                   struct MyMutableType6 {
                                            struct MyMutableType5 {
    NestedAppendableType1 m2;
                                                                                      NestedMutableType3 m1;
                                               NestedMutableType2 m1;
                                                                                       NestedAppendableType3 m2;
}
                                                NestedAppendableType2
                                                                                   }
                                            m2;
                                            }
```

MyMutableType6 and MyMutableType4 are not assignable because the types of m1 and m2 are not assignable. NestedAppendableType3 is just appendable but adds a new member at the beginning. NestedMutableType3 changes the type of 'a' but the new type (int16) is not assignable to the previous one, int32, because the primitive types are different.

The member types in an Appendable or Final type can also change as long as the member types are both mutable and assignable. If the new member types are appendable or final, they need to be structurally identical.

If you use CDR encoding version 2 (XCDR2) (see 4.3 Extended CDR (encoding version 2) on page 39), appendable types that are nested into another type can add members at the end of their definition. In the following example, ObservedPosition1 and ObservedPosition2 will not be assignable when using XCDR, but they will be assignable if the encoded version is XCDR2.

Table 2.4 Type Assignability Example



In the case of union types, it has to be possible, given any possible discriminator value in the *DataWriter's* type (T2), to identify the appropriate member in the *DataReader's* type (T1) and to transform the T2 member into the T1 member.

A mutable type that declares a member as optional (see 3.2 Optional Members on page 22) is compatible with a different mutable type that declares the same member as non-optional (the default). This rule does not apply to optional members in final and appendable types.

The following rules apply to other types:

- Primitive types are always final: primitive members cannot change their type.
- Sequences and strings are always mutable: their bounds can change as long as the maximum length in the *DataReader* type are greater or equal to that of the *DataWriter* (it is possible to change this behavior, see 2.3 Type-Consistency Enforcement below). A sequence element type can change only if it's mutable and the new type is assignable.
- Arrays are always final: their bounds cannot change and their element type can only change if it is mutable and the new type assignable.
- Enumerations can be final (they cannot change), appendable (new versions can add constants at the end), or mutable (new versions can add, rearrange or remove constants in any position).

For more information on the rules that determine the assignability of two types, refer to the <u>OMG</u> 'Extensible and Dynamic Topic Types for DDS' specification, version 1.3.

By default, the TypeObjects are compared to determine if they are assignable in order to match a *DataReader* and a *DataWriter* of the same topic. You can control this behavior in the *DataReader's* TypeConsistencyEnforcementQosPolicy (see 2.3 Type-Consistency Enforcement below).

The *DataReader's* and *DataWriter's* TypeObjects need to be available in order to be compared; otherwise their assignability will not be enforced. Depending on the complexity of your types (how many fields, how many different nested types, etc.), you may need to change the default resource limits that control the internal storage and propagation of the TypeObject (see 5.1.1 TypeObject Resource Limits on page 46).

If the logging verbosity is set to NDDS_CONFIG_LOG_VERBOSITY_WARNING or higher, *Connext* will print a message when a type is discovered that is not assignable, along with the reason why the type is not assignable.

2.3 Type-Consistency Enforcement

The *DataReader*'s TypeConsistencyEnforcementQosPolicy defines the rules that determine whether the type used to publish a given topic is consistent with the type used to subscribe to it.

Note: If the type information is not available for a topic (and **force_type_validation** is false), these rules do not apply.

The QosPolicy structure includes the members in the following table.

Туре	Field Name	Description		
DDS_TypeCon- sistencyKind	kind	Can be any of the following values: AUTO_TYPE_COERCION (default) ALLOW_TYPE_COERCION DISALLOW_TYPE_COERCION See below for details.		
DDS_Boolean	ignore_se- quence_ bounds Controls whether sequence bounds are taken into consideration for type assignability. If false, a DataWriter's type containing a sequence with a larger maximum length will not be assigned to a DataReader's type containing a sequence with a smaller maximum length. Since the types are not assignable, the DataReader will not match when type information is available. If true, a sequence in a DataReader's type can have a maximum length smaller than that of a sequence in a DataWriter's type. The types will be assignable, and the DataReader's maximum length, that sample is dis- carded. See "Verifying Sample Consistency: Sample Assignability" in the Core Libraries Extensible Types Guide Default: true			
DDS_Boolean	ignore_ string_ bounds	Controls whether string bounds are taken into consideration for type assignability. If false, then a <i>DataWriter's</i> type containing a string with a larger maximum length will not be assigned to a <i>DataReader's</i> type containing a string with a smaller maximum length. Since the types are not assignable, the <i>DataReader</i> will not match when type information is available. If true, then a string in a <i>DataReader's</i> type can have a maximum length smaller than that of a string in a <i>DataWriter's</i> type. They are assignable, and the <i>DataReader</i> will match; however, when the length of the string in a <i>particular DataWriter's</i> sample is larger than the <i>DataReader's</i> maximum length, that sample is discarded. See "Veri- fying Sample Consistency: Sample Assignability" in the <i>Core Libraries Extensible Types Guide</i> . Default: true		
DDS_Boolean	ignore_mem- ber_names			
DDS_Boolean	prevent_ type_widen- ing	Controls whether type widening is allowed. A type T2 widens a type T1 when T2 contains required members that are not present in T1. If a <i>DataReader</i> of T2 sets prevent_type_widening to true, then the <i>DataReader</i> will not be matched with a <i>DataWriter</i> of T1 with fewer members because T1 is not assignable to T2. If a <i>DataReader</i> of T2 sets prevent_type_widening to false, then the <i>DataReader</i> will match with the <i>DataWriter</i> of T1. The <i>DataReader</i> will assume a value for members in T2 that are not in T1. See "Prevent Type Widening" below. Default: false		

Table 2.5 DDS_TypeConsistencyEnforcementQosPolicy

Туре	Field Name	Description
DDS_Boolean	force_type_ validation	Controls whether type information must be available in order to complete matching between a <i>DataWriter</i> and this <i>DataReader</i> . If false, matching may occur as long as the type names match. Note that if the types have the same name, but the types are not assignable, <i>DataReaders</i> may fail to deserialize incoming data samples. If force_type_validation is true and no type information is available, then the <i>DataReader</i> will not match. Default: false
DDS_Boolean	ignore_ enum_lit- eral_names	Controls whether enumeration constant names are taken into consideration for type assignability. If the option is set to true, then enumeration constants may change their names, but not their values, and still maintain type assignability. If the option is set to false, then in order for enumerations to be assignable, any constant that has the same value in both enumerations must also have the same name. For example, enum Color {RED = 0} and enum Color {ROJO = 0} are assignable if and only if ignore_enum_literal_names is true. Default: false

Table 2.5 DDS_TypeConsistencyEnforcementQosPolicy

This QoSPolicy defines a type consistency **kind**, which allows applications to choose to either allow or disallow data type matching:

- AUTO_TYPE_COERCION (default): For a regular *DataReader*, this default value is translated to ALLOW_TYPE_COERCION. For a Zero Copy *DataReader*, this default value is translated to DISALLOW_TYPE_COERCION. (See the "Zero Copy Transfer Over Shared Memory" section in the *RTI Connext Core Libraries User's Manual* for information on why a Zero Copy *DataReader* requires the DISALLOW_TYPE_COERCION option.)
- DISALLOW_TYPE_COERCION: The *DataWriter* and *DataReader* must support the same data type in order for them to communicate. (This is the degree of enforcement required by the OMG DDS Specification prior to the <u>OMG 'Extensible and Dynamic Topic Types for DDS' Specification</u>.)
- ALLOW_TYPE_COERCION: The *DataWriter* and *DataReader* need not support the same data type in order for them to communicate as long as the *DataReader*'s type is assignable from the *DataWriter's* type. The concept of assignability is explained in 2.2 Verifying Type Consistency: Type Assignability on page 8.

This policy applies only to *DataReaders*; it does not have request-offer semantics. The value of the policy cannot be changed after the *DataReader* has been enabled.

The default enforcement kind is AUTO_TYPE_COERCION. This default kind translates to ALLOW_TYPE_COERCION, except in the following cases:

• For a Zero Copy *DataReader* whose topic type does not use FLAT_DATA language binding, the kind is translated to DISALLOW_TYPE_COERCION.

• When the middleware is introspecting the built-in topic data declaration of a remote *DataReader* in order to determine whether it can match with a local *DataWriter*, if it observes that no TypeConsistencyEnforcementQosPolicy value is provided (as would be the case when communicating with a Service implementation not in conformance with this specification), it assumes a kind of DISALLOW_TYPE_COERCION.

2.3.1 Rules For Type-Consistency Enforcement

The type-consistency enforcement rules consist of two steps applied on the *DataWriter* and *DataReader* side:

- Step 1. If both the *DataWriter* and *DataReader* specify a TypeObject, it is considered first. If the *DataReader* allows type coercion, then its type must be assignable from the *DataWriter's* type, taking into account the values of prevent_type_widening, ignore_sequence_bounds, ignore_string_bounds, ignore_member_names, and ignore_enum_literal_names. If the *DataReader* does not allow type coercion, then its type must be equivalent to the type of the *DataWriter*.
- Step 2. If either the *DataWriter* or the *DataReader* does not provide a TypeObject definition, then the registered type names are examined. The *DataReader's* and *DataWriter's* registered type names must match exactly, as was true in *Connext* releases prior to 5.0. This step will fail if force_type_validation is true, regardless of the type names.

If either Step 1 or Step 2 fails, the *Topics* associated with the *DataReader* and *DataWriter* are considered to be inconsistent (see 2.5 Notification of Inconsistencies: INCONSISTENT_TOPIC Status on page 20).

2.3.2 Prevent Type Widening

The **prevent_type_widening** field determines whether type widening is allowed. In Figure 2.1: prevent_type_widening = false on the next page, VehicleData_v2 has three members and VehicleData_v1 two members. With type widening allowed, the narrower car (VehicleData_v1, with two members) can write to the wider car (VehicleData_v2), but notice that the *DataReader* assumes a value that might be misleading (in this case, a default speed of zero).

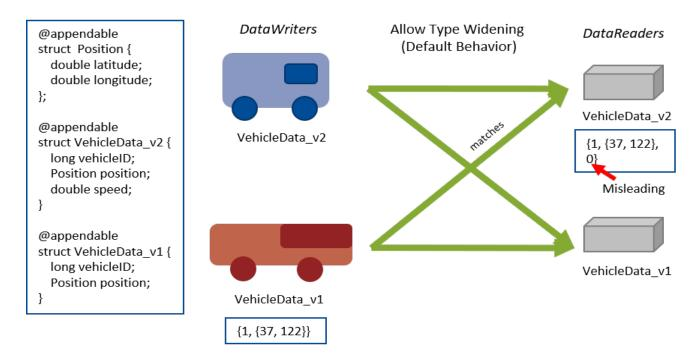
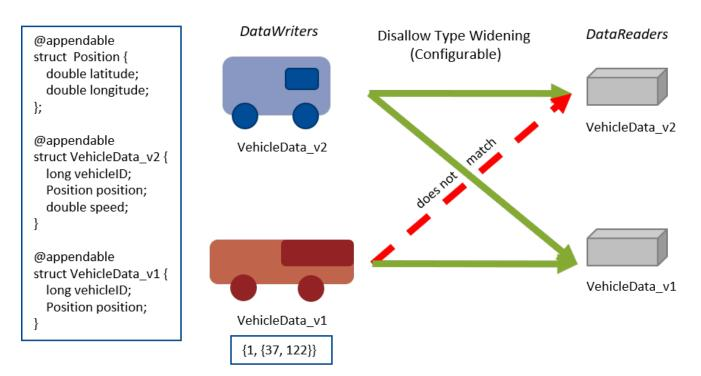


Figure 2.1: prevent_type_widening = false

If widening is not allowed (Figure 2.2: prevent_type_widening = true below), VehicleData_v1 and VehicleData_v2 do not communicate with each other.

Figure 2.2: prevent_type_widening = true



2.3.3 Type Assignability Properties

The properties in Table 2.6 Type Assignability Properties relax some of the rules in the standard typeassignability algorithm. These properties can be set in the QoS of the *DataReader*, *DataWriter*, and *DomainParticipant* (in this case all *DataReaders* and *DataWriters* created by that *DomainParticipant* inherit the property). By default they are disabled.

Property Name	Description
dds.sample_assignability.accept_unknown_ union_discriminator	 This property can take the following values: 0 (default value): Received samples containing a union discriminator value that selects a union member on the <i>DataWriter</i> but not on the <i>DataReader</i> are dropped. 1: Received samples containing a union discriminator value that selects a union member on the <i>DataWriter</i> but not on the <i>DataReader</i> are set to the default union value on the <i>DataReader</i>. Note: The default union value is a union with the discriminator set to select the default member, if one is defined, or otherwise to the lowest value associated with any member. In addition, the value of that member is set to the default value for its corresponding type. 2: Received samples containing a union discriminator value that selects a union member on the <i>DataReader</i>. Received samples containing a union discriminator value that selects a union member on the <i>DataReader</i>. Received samples containing a union discriminator value that selects a union member on the <i>DataReader</i>. Received samples containing a union discriminator value that do not select a union member on the <i>DataWriter</i> always preserve the discriminator value on the <i>DataReader</i> with accept_unknown_union_discriminator set to 1 or 2, unless the union discriminator value. Assume the following two types: Publisher Type: @mutable union MyUnion switch(int32) { case 1: int16 m2; case 2: double m3; ;
	<pre>int16 m2; case 2: double m3; }; Subscriber Type: @mutable</pre>
	 }; When this property, accept_unknown_union_discriminator, is set to 0, if the DataWriter sends a union with the discriminator set to 2, the DataReader will fail deserializing the sample and will drop it. When this property is set to 1, the DataReader application will the set the sample to its default value, which has the discriminator set to 0 and member m1 set to the default value for an int32, which is 0. When this property is set to 2, the DataReader application will deserialize a sample where the discriminator is set to 2 and where there is no member of the union (m1 or m2) selected. You can set this property as part of the Property QoS for either the DomainParticipant or the DataReader. If it is set in both the DomainParticipant and DataReader, the value in the DataReader's QoS will be applied. This functionality is supported both in generated code as well as when using the DynamicData API. However, if you use the value 2, there is no API in DynamicData to obtain the discriminator value if it does not select a

Table 2.6 Type Assignability Properties

Property Name	Description	
dds.sample_assignability.accept_unknown_ enum_value	<pre>When set to 1, samples containing an unknown enumerator can be successfully deserialized to the default enumeration value. For example, given the following two types: Publisher Type: enum MyEnum { ONE = 1, THO = 2, THREE = 3 }; struct MyType { MyEnum m1; }; Subscriber Type: enum MyEnum { ONE = 1, THO = 2 }; struct MyType { MyEnum f(ONE = 1, THO = 2 }; struct MyType { MyEnum m1; }; Subscriber Type: enum MyEnum { ONE = 1, THO = 2 }; struct MyType { MyEnum f(ONE = 1, THO = 2 }; struct MyType { MyEnum m1; }; By default, if the DataWriter sends m1 = THREE, the DataReader cannot deserialize the sample. However if this property is set to 1 then the Subscribing application will receive a sample with m1 = ONE. The default enumeration value is defined as the first declared member of the enumeration. You can set this property as part of the Property QoS for either the DomainParticipant or the DataReader. If it is set in both the DomainParticipant and DataReader, the value in the DataReader's QoS will be applied. This functionality is supported both in generated code as well as when using the DynamicData API.</pre>	
dds.type_consistency.ignore_member_ names	This property has been replaced with ignore_member_names and ignore_enum_literal_names in the TypeConsistencyEnforcementQosPolicy (see 2.3 Type-Consistency Enforcement on page 11), but is still supported for compatibility with previous releases. If this property is set, its value supersedes the values in the QosPolicy.	
dds.type_consistency.ignore_sequence_ bounds	This property has been replaced with ignore_sequence_bounds and ignore_string_bounds in the TypeCon- sistencyEnforcementQosPolicy (see 2.3 Type-Consistency Enforcement on page 11), but is still supported for compatibility with previous releases. If this property is set, its value supersedes the values in the QosPolicy.	

Table 2.6 Type Assignability Properties

2.4 Verifying Sample Consistency: Sample Assignability

As described in section 2.2 Verifying Type Consistency: Type Assignability on page 8, *Connext* determines if a *DataWriter* and a *DataReader* can communicate by comparing the structure of their topic types. When the type published by a *DataWriter* is assignable to the type subscribed by a *DataReader*, the two entities can communicate.

Even if two types are considered assignable, however, some samples may not be assignable. In these cases, the *DataReader* loses the sample. For example, consider a *DataWriter* publishing Position_v1, and a *DataReader* subscribing to Position_v2:

```
@mutable
struct Position_v1 {
    @range(min=100, max=200) int32 x;
    @range(min=100, max=200) int32 y;
};
```

```
@mutable
struct Position_v2 {
    @range(min=100, max=150) int32 x;
    @range(min=100, max=150) int32 y;
};
```

Position_v2 is considered assignable from Position_v1 as both types are structurally the same; however, not all the samples published by the *DataWriter* will be received by the *DataReader*. For instance, the *DataReader* will lose the sample $\{x=170,y=100\}$ and will not provide it to the application because x is outside the valid range [100,150].

When a *DataReader* loses a sample, *Connext* logs a warning and updates the SAMPLE_LOST Status with the reason DDS_LOST_BY_DESERIALIZATION_FAILURE.

Another example in which a *DataReader* may lose samples coming from a *DataWriter* is when the *DataWriter* sends a sequence or string with more elements than the *DataReader* can accept. For example, consider the following types, a *DataWriter* publishing Poligon_v1 and a *DataReader* subscribing to Poligon_v2:

```
@mutable
struct Poligon_v1 {
    string<10> name;
    sequence<Point, 4> vertex;
};
@mutable
struct Poligon_v2 {
    string<5> name;
    sequence<Point, 2> vertex;
};
```

Out of the box, the type Poligon_v1 is assignable to Poligon_v2, even though the maximum sequence length in Poligon_v2 is smaller than the maximum length in Poligon_v1, because **ignore_sequence_bounds** and **ignore_string_bounds** are set to TRUE by default on the *DataReader* TypeCon-sistencyEnforcementQosPolicy (see 2.3 Type-Consistency Enforcement on page 11).

With **ignore_sequence_bounds** and **ignore_string_bounds** set to TRUE, the two types are assignable; however, the *DataReader* will lose samples published with an actual sequence or string length greater than the maximum lengths in Poligon_v2. The samples will be lost with the reason DDS_LOST_BY_DESERIALIZATION_FAILURE.

If **ignore_sequence_bounds** and **ignore_string_bounds** are set to FALSE, the two types will not be assignable.

Note that *DataReaders* for FlatData types do not deserialize the data and therefore do not drop unassignable samples. (See the "Sending Large Data" chapter in the *RTI Connext Core Libraries User's Manual*.)

For more information on the rules that determine the assignability of a sample, refer to the column "Object construction" in the assignability tables of the <u>'Extensible and Dynamic Topic Types for DDS'</u> (DDS-Xtypes) specification.

2.5 Notification of Inconsistencies: INCONSISTENT_TOPIC Status

Every time a *DataReader* and *DataWriter* do not match because the type-consistency enforcement check fails, the INCONSISTENT_TOPIC status is increased.

Notice that the condition under which the middleware triggers an INCONSISTENT_TOPIC status update has changed (starting in release 5.0.0) with respect to previous *Connext* releases where the change of status occurred when a remote *Topic* inconsistent with the locally created *Topic* was discovered.

2.6 Built-in Topics

The type consistency value used by a *DataReader* can be accessed using the **type_consistency** field in the DDS_SubscriptionBuiltinTopicData (see Table 2.7 New Field in Subscription Builtin Topic Data).

Table 2.7 New Field in Subscription Builtin Topic Data

Туре	New Field	Description
DDS_TypeCon-	type_con-	Indicates the type_consistency requirements of the remote <i>DataReader</i> (see 2.3 Type-Con-
sistencyEnforcementQosPolicy	sistency	sistency Enforcement on page 11).

You can retrieve this information by subscribing to the built-in topics and using the *DataReader's* get_matched_publication_data() operations.

Chapter 3 Type System Enhancements

3.1 Structure Inheritance

A structure can define a base type as seen in Table 3.1 Base Type Definition in a Structure. Note that when the types are extensible, MyBaseType is assignable from MyDerivedType, and MyDerivedType is assignable from MyBaseType.

Table 3.1 Base Ty	pe Definition in a Structure
-------------------	------------------------------

IDL	<pre>struct MyBaseType { int32 x; }; struct MyDerivedType : MyBaseType { int32 y; };</pre>
XML	<struct name="MyBaseType"></struct>
XSD	<pre><xsd:complextype name="MyBaseType"></xsd:complextype></pre>

In *Connext* 5.0 and higher, value types are equivalent to structures. You can still use the valuetype keyword, but using struct is recommended.

For example:

```
struct MyType {
    int32 x;
};
valuetype MyType {
    public int32 x;
};
```

The above two types are considered equivalent. Calling the method **equal()** in their TypeCodes will return true. Calling the method **print_IDL()** in the valuetype's TypeCode will print the value type as a struct.

3.2 Optional Members

In a structure type, an *optional* member is a member that an application can decide to send or not as part of every published sample.

A subscribing application can determine if the publishing application sent an optional member or not. Note that this is different from getting a default value for a non-optional member that did not exist in the published type (see example in Type Safety and System Evolution (Chapter 2 on page 4)), optional members can be explicitly unset.

Using optional members in your types can be useful if you want to reduce bandwidth usage—*Connext* will not send unset optional members on the wire. They are especially useful for designing large sparse types where only a small subset of the data is updated on every write.

This section explains how to define optional members in your types in IDL, XML and XSD and how to use them in applications written in C, C++, Java and in applications that use the DynamicData API. It also describes how optional members affect SQL content filters.

3.2.1 Defining Optional Members

The **@optional** annotation allows you to declare a struct member as optional (see Table 3.2 Declaring Optional Members). If you do not apply this annotation, members are considered non-optional.

In XSD, to declare a member optional, set the minOccurs attribute to "0" instead of "1".

Key members cannot be optional.

Table 3.2 Declaring Optional Members

IDL	<pre>struct MyType { @optional int32 optional_member; int32 non_optional_member; };</pre>
XML	<pre><struct name="MyType"></struct></pre>

Table 3.2 Declaring Optional Members

3.2.2 Using Optional Members in an Application

This section describes how to use optional members in code generated for C/C++ and Java and with DynamicData API and SQL filters.

3.2.2.1 Using Optional Members in C and the Traditional C++ API

An optional member of type T in a DDS type maps to a pointer-to-T member in a C and C++ struct. Both optional and non-optional strings map to **char** *.

For example, consider the following IDL type:

```
struct Foo {
    string text;
};
struct MyType {
    @optional int32 optional_member1;
    @optional Foo optional_member2;
    int32 non_optional_member;
};
```

This type maps to this C or C++ structure:

```
typedef struct Foo {
    DDS_Char *text;
} Foo ;
typedef struct MyType {
    DDS_Long *optional_member1;
    Foo *optional_member2;
    DDS_Long non_optional_member;
} MyType;
```

An optional member is set when it points to a valid value and is unset when it is **NULL**. By default, when you create a data sample all optional members are **NULL**. The TypeSupport API includes the following operations that allow changing that behavior:

с	<pre>MyType *MyTypeTypeSupport_create_data_w_params(</pre>
C++	<pre>MyType *MyTypeTypeSupport::create_data(</pre>

Set **alloc_params.allocate_optional_members** to true if you want to have all optional members allocated and initialized to default values.

To allocate or release specific optional string members, use the following functions both in C and traditional C++ without the command-line option **-useStdString**:

- DDS_String_alloc()
- DDS_String_free()

For traditional C++ code generated using the command line option -useStdString use:

- new ()
- delete

To allocate or release other specific optional members, use the following functions:

In C :

- DDS_Heap_malloc()
- DDS_Heap_calloc()
- DDS_Heap_free()

In traditonal C++:

- new ()
- delete

You can also make an optional member point to an existing variable as long as you set it to NULL before deleting the sample.

The following C code shows several examples of how to set and unset optional members when writing samples (note: error checking has been omitted for simplicity):

```
/* Create and send a sample where all optional members are set */
struct DDS TypeAllocationParams t allocParams = DDS TYPE ALLOCATION PARAMS DEFAULT;
```

```
allocParams.allocate_optional_members = DDS_BOOLEAN_TRUE;
MyType *sample = MyTypeTypeSupport create data w params(&allocParams);
*sample->optional member1 = 1;
strcpy(sample->optional member2->text, "hello");
sample->non optional member = 2;
MyTypeDataWriter write(
   MyType writer,
   instance,
    &DDS HANDLE NIL);
/* This time, don't send optional member1 */
DDS Heap free(sample->optional member1);
sample->optional member1 = NULL;
MyTypeDataWriter write(MyType writer, sample, &DDS HANDLE NIL);
/* Delete the sample */
retcode = MyTypeTypeSupport delete data ex(sample, DDS BOOLEAN TRUE);
/* Create and send a sample where all optional members are unset */
sample = MyTypeTypeSupport create data ex(DDS BOOLEAN FALSE);
sample->non optional member = 3;
MyTypeDataWriter write(MyType writer, sample, &DDS HANDLE NIL);
/* Now send optional member1 */
sample->optional member1 = (DDS Long *)DDS Heap malloc(sizeof(DDS Long));
*sample->optional member1 = 1;
sample->non optional member = 3;
MyTypeDataWriter write(MyType writer, sample, &DDS HANDLE NIL);
/* Delete the sample */
```

retcode = MyTypeTypeSupport_delete_data_ex(sample, DDS_BOOLEAN_TRUE);

And this example shows how to read samples that contain optional members in C:

```
/* Create a sample (no need to allocate optional members here) */
struct DDS SampleInfo info;
MyType *sample = MyTypeTypeSupport create data();
/* Read or take as usual */
MyTypeDataReader take next sample(MyType reader, sample, &info);
if (info.valid data)
   printf("optional member 1");
   if (sample->optional member1 != NULL)
    {
        printf(" = %d", *sample->optional member1);
    }
    else
    {
        printf("is not set \n");
    }
    printf("non optional member = %d", sample->non optional member);
MyTypeTypeSupport delete data(sample);
```

The following C++ code shows several examples of how to set and unset optional members when writing samples (note: error checking has been omitted for simplicity):

```
// Create and send a sample where all optional members are set
MyType *sample = MyTypeTypeSupport::create data(
    DDS TypeAllocationParams t().set allocate optional members(
        DDS BOOLEAN TRUE));
*sample->optional member1 = 1;
strcpy(sample->optional member2->text, "hello");
sample->non optional member = 2;
writer->write(*sample, DDS HANDLE NIL);
// This time, don't send optional member1
delete sample->optional member1;
sample->optional member1 = NULL;
writer->write(*sample, DDS HANDLE NIL);
// Delete the sample
MyTypeTypeSupport::delete data(sample);
// Create and send a sample where all optional members are unset
sample = MyTypeTypeSupport::create data();
sample->non optional member = 3;
writer->write(*sample, DDS HANDLE NIL);
// Now send optional member1:
sample->optional member1 = new DDS Long();
*sample->optional member1 = 4;
writer->write(*sample, DDS HANDLE NIL);
// Delete the sample
MyTypeTypeSupport::delete data(sample);
```

And this example shows how to read samples that contain optional members in traditional C++:

```
// Create a sample (no need to allocate optional members here)
DDS SampleInfo info;
sample = MyTypeTypeSupport::create data();
// Read or take as usual
reader->take_next_sample(*sample, info);
if (info.valid data)
{
    std::cout << "optional member1 ";</pre>
    if (sample->optional member1 != NULL)
    {
        std::cout << "= " << *sample->optional member1 << "\n";</pre>
    }
    else
    {
        std::cout << "is not set\n";</pre>
    }
    std::cout << "non optional member = "</pre>
        << sample->non optional member << "\n";
```

```
// Delete the sample
MyTypeTypeSupport::delete_data(sample);
```

3.2.2.2 Using Optional Members in the Modern C++ API

An optional member of type **T** in a DDS type maps to the value-type **dds::core::optional**<**T**> in the modern C++ API.

For example, consider the following IDL type:

```
struct MyType {
    @optional int32 optional_member1;
    @optional Foo optional_member2;
    int32 non_optional_member;
};
```

This type maps to this C++ class:

```
class NDDSUSERD1lExport MyType {
public:
    // ...
    dds::core::optional<int32_t>& optional_member1();
    const dds::core::optional<int32_t>& optional_member1() const;
    void optional_member1(const dds::core::optional<int32_t>& value);
    dds::core::optional<Foo>& optional_member2();
    const dds::core::optional<Foo>& optional_member2() const;
    void optional_member2(const dds::core::optional<Foo>& value);
    int32_t non_optional_member() const;
    void non_optional_member(int32_t value);
    // ...
};
```

By default optional members are unset (**dds::core::optional<T>::has_value()** is false). To set an optional member, simply assign a value; to reset it use **reset()** or assign a default-constructed **optional<T>**:

```
MyType sample; // all optional members created unset
sample.optional_member1() = 5; // now sample.optional_member1().has_value() == true
sample.optional_member1(5); // alternative way of setting the optional member
sample.optional_member2() = Foo(/* ... */);
sample.optional_member1().reset(); // now sample.optional_member1().has_value == false
sample.optional_member1() = dds::core::optional<int32_t>(); // alternative way of resetting
the optional_member
```

To get the value by reference, use value():

```
int x = sample.optional_member1().value(); // if !has_value(), throws
dds::core::PreconditionNotMetError.
sample.optional member2().get().foo member(10);
```

Note that **dds::core::optional** manages the creation, assignment and destruction of the contained value, so unlike the traditional C++ API you don't need to reserve and release a pointer.

3.2.2.3 Using Optional Members in Java

Optional members have the same mapping to Java class members as non-optional members, except that **null** is a valid value for an optional member. Primitive types map to their corresponding Java wrapper classes (to allow nullifying).

Generated Java classes also include a clear() method that resets all optional members to null.

For example, consider the following IDL type:

```
struct MyType {
    @optional int32 optional_member1;
    @optional Foo optional_member2;
    int32 non_optional_member;
};
```

This type maps to this Java class:

```
class MyType {
   public Integer optional_member1 = null;
   public Foo optional_member2 = null;
   public int non_optional_member = 0;
   // ...
   public void clear() { /* ... */ }
   // ...
}
```

An optional member is set when it points to an object and is unset when it is **null**.

The following code shows several examples on how to set and unset optional members when writing samples:

```
// Create and send a sample with all the optional members set
MyType data = new MyType(); // All optional members are null
data.optional_member1 = 1; // Implicitly converted to Integer
data.optional member2 = new Foo(); // Create Foo object
data.optional member2.text = "hello";
data.non optional member = 2;
writer.write(data, InstanceHandle t.HANDLE NIL);
// This time, don't send optional member1
data.optional member1 = null;
writer.write(data, InstanceHandle t.HANDLE NIL);
// Send a sample where all the optional members are unset
data.clear(); // Set all optional members to null
data.non_optional_member = 3;
writer.write(data, InstanceHandle_t.HANDLE_NIL);
// Now send optional optional member1
data.optional member1 = 4;
writer.write(data, InstanceHandle t.HANDLE NIL);
```

And this example shows how to read samples that contain optional members:

```
// Create a sample
MyType data = new MyType();
SampleInfo info = new SampleInfo();
// Read or take as usual
reader.take_next_sample(data, info);
if (info.valid_data) {
    System.out.print("optional_member1 ");
    if (data.optional_member1 != null) {
        System.out.println("= " + data.optional_member1);
    } else {
        System.out.println("is unset");
    }
    System.out.println("non_optional_member = " + data.non_optional_member);
}
```

3.2.2.4 Using Optional Members in C#

Optional members in C# map to nullable types. For all types except primitive types, the mapping is the same, except that null is a valid value, and the property is annotated with the **Omg.Types.Optional** attribute.

Given the following IDL:

```
struct MyType {
    @optional int32 optional_member1;
    @optional Foo optional_member2;
    int32 non_optional_member;
};
```

The C# class MyType contains the following properties:

```
[Optional]
public int? optional_member1 { get; set; }
[Optional]
public Foo optional_member2 { get; set; }
public int non_optional_member { get; set; }
```

3.2.2.5 Using Optional Member with DynamicData

This version of *Connext* supports a pre-standard version of DynamicData (see DynamicData API (Chapter 7 on page 49)). However it does support optional members.

Any optional member can be set with the regular setter methods in the DynamicData API, such as **DDS_DynamicData::set_long()**. An optional member is considered unset until a value is explicitly assigned using a 'set' operation.

To unset a member, use DDS_DynamicData::clear_optional_member().

The C and C++ 'get' operations, such as **DDS_DynamicData::get_long()**, return DDS_RETCODE_ NO_DATA when an optional member is unset; in Java, the 'get' methods throw a RETCODE_NO_ DATA exception.

The following C++ example shows how to set and unset optional members before writing a sample. The example uses the same type (MyType) as in previous sections. This example assumes you already know how to use the DynamicData API, in particular how to create a DynamicDataTypeSupport and a DynamicData topic. More information and examples are available in the API Reference HTML documentation (select **Modules, RTI Connext API Reference, Topic Module, Dynamic Data**).

```
// Note: error checking omitted for simplicity
DDS DynamicData * data = type support.create data();
// Set all optional members and write a sample
data->set long("optional member1",
    DDS DYNAMIC DATA MEMBER ID UNSPECIFIED, 1);
// Bind optional member2 and set the text field
DDS DynamicData optionalMember2(NULL, DDS DYNAMIC DATA PROPERTY DEFAULT);
data->bind complex member(optionalMember2, "optional member2",
   DDS DYNAMIC DATA MEMBER ID UNSPECIFIED);
optionalMember2.set string("text",
   DDS DYNAMIC DATA MEMBER ID UNSPECIFIED, "hello");
data->unbind complex member(optionalMember2);
data->set long("non optional member",
   DDS_DYNAMIC_DATA_MEMBER_ID_UNSPECIFIED, 2);
writer->write(*data, DDS HANDLE NIL);
// This time, don't send optional member1
data->clear optional member("optional member1",
    DDS DYNAMIC DATA MEMBER ID UNSPECIFIED);
writer->write(*data, DDS HANDLE NIL);
// Delete the sample
type support.delete data(data);
```

In this example we read samples that contain optional members:

```
DDS SampleInfo info;
DDS DynamicData * data = type support->create data();
reader->take next sample(*data, info);
if (info.valid data)
                      {
    DDS Long value;
    DDS ReturnCode t retcode = data->get long(value,
        "optional member1",
        DDS DYNAMIC DATA MEMBER ID_UNSPECIFIED);
    if (retcode == DDS RETCODE OK) {
        std::cout << "optional member1 = " << value << "\n";</pre>
    } else if (retcode == DDS RETCODE NO DATA) {
        std::cout << "optional member1 is not set\n";</pre>
    } else {
        std::cout << "Error getting optional_member1\n";</pre>
    retcode = data->get long(value, "non optional member",
```

```
DDS_DYNAMIC_DATA_MEMBER_ID_UNSPECIFIED);
if (retcode == DDS_RETCODE_OK) {
    std::cout << "non_optional_member = " << value << "\n";
    } else {
       std::cout << "Error getting non_optional_member\n";
    }
}
// Delete the sample
type support->delete data(data);
```

3.2.2.6 Using Optional Members in SQL Filter Expressions

SQL filter expressions used in ContentFilteredTopics and QueryConditions (see ContentFilteredTopics (Chapter 8 on page 50) in this document and "ReadConditions and QueryConditions" and "ContentFilteredTopics" in the *RTI Connext Core Libraries User's Manual*) can refer to optional members. The syntax is the same as for any other member.

For example, given the type MyType:

```
struct Foo {
    string text;
};
struct MyType {
    @optional int32 optional_member1;
    @optional Foo optional_member2;
    int32 non_optional_member;
};
```

These are valid expressions:

```
"optional_member1 = 1 AND optional_member2.text = 'hello' AND non_optional_member = 2"
"optional member1 = null AND optional member2.text <> null"
```

Any comparison involving an optional member (=, <>, <, or >) evaluates to false if the member is unset.

For example, both "**optional_member1** > **1**" and "**optional_member1** = **1**" will evaluate to false if **optional_member1** is unset; however "**optional_member1** = **1 OR non_optional_member** = **1**" will be true if **non_optional_member** is equal to 1 (even if **optional_member1** is unset). The expression "**optional_member2.text** = '**hello**'" will also be false if **optional_member2** is unset.

To check if an optional member is set or unset, you can compare with the null keyword. The following expressions are supported:

"optional member1 = null" *, *"optional member1 <> null".

3.3 Default Value

If the value for an optional member is not provided on the wire, the member is initialized to NULL. For non-optional members, the member is considered to have the default value defined in Table 3.3 Default Values for Non-Optional Members from XTypes Specification.

Table 3.3 Default Values for Non-Optional Members from XTypes Specification, taken from the "Extensible and Dynamic Topic Types for DDS" (DDS-XTypes) specification, describes the default values for non-optional members.

Table 3.3 Default Values for Non-Optional Members from XTypes Specification

Type Kind	Default Value
вуте	0x00
BOOLEAN	FALSE
INT_16_TYPE, UINT_16_TYPE, INT_32_TYPE, UINT_32_ TYPE, INT_64_TYPE, UINT_64_TYPE, FLOAT_32_TYPE, FLOAT_64_TYPE, FLOAT_128_TYPE	0
CHAR_8_TYPE, CHAR_16_TYPE	<i>,</i> /0,
STRING_TYPE	49
ARRAY_TYPE	An array of the same dimensions and same element type whose elements take the default value for their corresponding type.
ALIAS_TYPE	The default type of the alias's base type.
SEQUENCE_TYPE	A zero-length sequence of the same element type.
MAP_TYPE	An empty map of the same element type.
ENUM_TYPE	The first value in the enumeration.
UNION_TYPE	A union with the discriminator set to select the default element, if one is defined, or oth- erwise to the lowest value associated with any member. The value of that member set to the default value for its corresponding type.
STRUCTURE_TYPE	A structure without any of the optional members and with other members set to their de- fault values based on their corresponding types.

3.3.1 @default annotation

This annotation allows you to specify a default value for a primitive, enum, or string member. It overwrites the default value in Table 3.3 Default Values for Non-Optional Members from XTypes Specification). For example:

```
struct Position {
    int32 x;
    @default(70) int32 y;
    @default(80) int32 z;
};
```

In the above example, when a new Position data object is created (**TypeSupport::create_data**, for example), the members y and z will get the values 50 and 70 respectively, while the member x will get the default 0.

The members will also get the same default values when they are not received on the wire. For example, assume a *DataWriter* publishing PubPosition and a *DataReader* subscribing to Position:

```
struct PubPosition {
    int32 x;
};
```

Position is assignable from PubPosition according to the assignability rules described in Chapter 2 Type Safety and System Evolution on page 4. When the *DataReader* receives a new sample from the *DataWriter*, the members y and z (not present on the wire) will get the values 70 and 80.

The default annotation can be applied to members with the following types: boolean, octet, int16, uint16, int32, uint32, int64, uint64, float, double, char, wchar, string, wstring, and enums. The annotation is not currently supported for long double members.

The default annotation can also be applied to aliases of the previous types. For example:

The advantage of assigning a default to Alias types is that you do not have to duplicate the annotation value in every structure using coordinates.

The value in the @default annotation can refer to constants declared in the IDL file and can contain expressions using the constants. For example:

```
const int32 Y_DEFAULT = 70;
const int32 Z_DEFAULT = 79;
struct Position {
    int32 x;
    @default(Y_DEFAULT) int32 y;
    @default(Z_DEFAULT + 1) int32 z;
};
```

3.3.1.1 Restrictions

• The default annotation cannot be applied to optional and external members even if their types are types in which the annotation is supported. For example:

```
struct Position {
    int32 x;
    @default(70) int32 y;
```

```
@default(80) @optional int32 z; // Not supported. Code generation error
};
```

• The default annotation is not currently supported on arrays and sequences even if their types are types in which the annotation is supported. For example:

```
struct Positions {
    int32 x[1024];
    @default(50)
    int32 y[1024]; // Not supported. Code generation error
    @default(80)
    int32 z[1024]; // Not supported. Code generation error
};
```

A workaround for this limitation is to encapsulate the primitive members into a structure. For example:

```
struct Position {
    int32 x;
    @default(70) int32 y;
    @default(80) int32 z;
};
struct Positions {
    Position position[1024];
};
```

• The default annotation value for a uint64 type cannot refer to a constant. For example:

```
const uint64 MY_UINT64 = 9223372036854775808;
struct Example {
    @default(MY_UINT64)
    uint64 x;
};
```

A workaround for this limitation is to not use the constant but the literal value instead. For example:

```
struct Example {
    @default(9223372036854775808)
    uint64 x;
};
```

- Expressions are not supported when converting to XSD for the following types:
 - int64 (long long)
 - uint64 (unsigned long long)
 - float
 - double
 - long double

• The TypeCode API (DynamicType API in Modern C++) does not provide a public API to obtain the value of the default annotation.

3.3.2 @default_literal annotation

By default, the default value of an enumeration corresponds to the first value of the enumeration. In the following example, the default value is GREEN:

```
enum Color {
GREEN,
RED,
BLUE
};
```

The annotation @default_literal can be used to select a different enumerator as the default value. In the following example, the default value is RED:

```
enum Color {
    GREEN,
    @default_literal RED,
    BLUE
};
```

The default value for an enumeration can be overwritten for a structure/union member referring to this enumeration using the @default annotation. For example:

```
enum Color {
    GREEN,
    @default_literal RED,
    BLUE
};
struct Shape {
    @default(BLUE)
    Color shape_color;
}
```

3.3.2.1 Restrictions

The TypeCode API (DynamicType API in Modern C++) does not provide a public API to obtain the value of the default_literal annotation.

3.4 Ranges

The annotations @range, @min, and @max can be used to restrict the possible values for a primitive member. For example:

```
struct Position {
    @range(min = 0, max = 200) int32 x;
    @min(50) @default(70) int32 y;
    @max(200) @default(80) int32 z;
```

};

The annotations are enforced at serialization/deserialization time, not when the value of an object is set. For example, assume the following Position: $\{x = -3, y = 60, z = 150\}$. If you try to publish a Position sample with this value, the **DataWriter::write** operation will fail with a DDS_RETCODE_ERROR. If a *DataReader* receives this sample, the sample will be lost with the reason DDS_LOST_BY_ DESERIALIZATION_FAILURE and it will not be provided to the application. In both cases, you will see a log message indicating that x was outside its valid range.

The range annotations can be applied to the following types: octet, int16, uint16, int32, uint32, int64, uint64, float, double. These annotations are not supported in long double.

If you specify a @default value for a member that is outside the valid range, the code generation will fail. For example:

```
struct Position {
    @default(300) @range(min = 0, max = 200) int32 x; // Failure. Default outside valid
range
    @min(50) @default(70) int32 y;
    @max(200) @default(80) int32 z;
};
```

3.4.1 Restrictions

- For performance reasons, the range annotations are not currently applied to samples of types marked with @language_binding(FLAT_DATA). The annotations can be used for the type members, but they are only informational.
- The TypeCode API (DynamicType API in Modern C++) does not provide a public API to obtain the value of the @range, @min, and @max annotations.

Chapter 4 Data Representation

The data representation specifies the ways in which a data sample of a given type are communicated over the network.

The <u>OMG 'Extensible and Dynamic Topic Types for DDS' specification, version 1.3</u> defines three different data representations:

- Extended Common Data Representation (CDR) encoding version 1 (XCDR)
- Extended CDR encoding version 2 (XCDR2)
- XML data representation

Connext 6.0.0 and above implements both XCDR and XCDR2. *Connext* 5.3.1 and below implements only XCDR. XML data representation is not supported.

4.1 Configuring the CDR

You may use the DataRepresentationQosPolicy in the DataWriterQos to configure which version of Extended CDR, version 1 or version 2, the *DataWriter* will use to serialize its data. The same QosPolicy exists in the DataReaderQos to configure which version(s) the *DataReader* will accept from *DataWriters*. *DataWriters* can offer only one data representation, while *DataReaders* can request multiple data representations.

For more information, see "DATA_REPRESENTATION QosPolicy" in the *RTI Connext Core Libraries User's Manual*.

4.1.1 @data_representation annotation

The data representations that you are allowed to configure in the DataRepresentationQosPolicy for a type 'T' are limited to the allowed data representations for the type.

The @data_representation (or @allowed_data_representation) annotation (you can use either) lets you restrict the data representations that may be used to encode a data object of a specific

type. (You can select from this restricted set when setting the DataRepresentationQosPolicy.) The IDL definition of the @data_representation annotation is as follows:

```
// Positions are defined to match the values of the DataRepresentationId_t
// XCDR_DATA_REPRESENTATION, XML_DATA_REPRESENTATION, and
// XCDR2_DATA_REPRESENTATION
@bit_bound(32)
bitmask DataRepresentationMask {
    @position(0) XCDR,
    @position(1) XML,
    @position(2) XCDR2
}
@annotation data_representation {
    DataRepresentationMask value;
};
```

For example:

```
@data_representation(XCDR2)
struct Position
{
    int32 x;
    int32 y;
};
```

DataWriters and *DataReaders* using the previous type can publish and subscribe to only an XCDR2 representation, regardless of the value set in the DataRepresentationQosPolicy. (If a *DataWriter* or *DataReader* in this case sets its DataRepresentationQosPolicy to XCDR, *Connext* will automatically change it to XCDR2 and print a log message indicating this change.)

If the @data_representation annotation is not present, *Connext* interprets the data representation as if the DataRepresentationMask value was set to XCDR|XCDR2 for PLAIN language binding and XCDR2 for FLAT_DATA language binding. For information about the RTI FlatData[™] language binding, see the "Sending Large Data" chapter in the *RTI Connext Core Libraries User's Manual*.

4.2 Extended CDR (encoding version 1)

The "traditional" OMG CDR (PLAIN_CDR) is used for final and appendable types. It is also used for primitive, string, and sequence types.

Mutable types and optional members use parameterized CDR (PL_CDR), in which each member is preceded by a member header that consists of the member ID and member serialized length.

The member header can be 4 bytes (2 bytes for the member ID and 2 bytes for the serialized length) or 12 bytes (where 8 bytes are used for the member ID and 4 bytes are used for the length).

Member IDs greater than 16,128 require a 12-byte header. Therefore, to reduce network bandwidth, the recommendation is to use member IDs less than or equal to 16,128.

Also, members with a serialized size greater than 65,535 bytes require a 12-byte header.

Notice that for members with a member ID less than 16,129 and a serialized size less than 65,536 bytes, it is up to the implementation to decide whether or not to use a 12-byte header. For this version of *Connext*, the header selection rules are as follows:

- If the member ID is greater than 16,128, use a 12-byte header.
- Otherwise, if the member is a primitive type (int16, uint16, int32, uint32, int64, uint64, float, double, long double, boolean, octet, char), use a 4-byte header.
- Otherwise, if the member is an enumeration, use a 4-byte header.
- Otherwise, if the maximum serialized size of the type is less than 65,536 bytes, use a 4-byte header.
- Otherwise, use a 12-byte header.

By default, in some scenarios, *Connext* is not compliant with the <u>OMG 'Extensible and Dynamic Topic</u> <u>Types for DDS' specification, version 1.3</u>; see 4.5 Extensible Types Compliance Mask on the next page.

4.3 Extended CDR (encoding version 2)

From the 'Extensible and Dynamic Topic Types for DDS' specification:

The specification defines three encoding formats used with encoding version 2: PLAIN_CDR2, DELIMITED_CDR, and PL_CDR2.

- *PLAIN_CDR2* shall be used for all primitive, string, and enumerated types. It is also used for any type with an extensibility kind of FINAL. The encoding is similar to PLAIN_CDR except that INT64, UINT64, FLOAT64, and FLOAT128 are serialized into the CDR buffer at offsets that are aligned to 4 [bytes] instead of 8
- DELIMITED_CDR shall be used for types with an extensibility kind of APPENDABLE. It serializes a UINT32 delimiter header (DHEADER) before serializing the object using PLAIN_CDR2. The delimiter encodes the endianness and the length of the serialized object that follows.
- *PL_CDR2* shall be used for **aggregated types** with an extensibility kind of MUTABLE. Similar to DELIMITED_CDR, it also serializes a DHEADER before serializing the object. In addition, it serializes a member header (EMHEADER) ahead of each serialized member. The member header encodes the member ID, the must-understand flag, and the length of the serialized member that follows.

In Extended CDR encoding version 2, wchar sizes changed from 4 bytes (Char32) to 2 bytes (Char16).

For more information about encoding version 2, please see the <u>OMG 'Extensible and Dynamic Topic</u> <u>Types for DDS' specification, version 1.3</u>.

By default, in some scenarios, *Connext* is not compliant with the <u>OMG 'Extensible and Dynamic Topic</u> <u>Types for DDS' specification, version 1.3</u>; see 4.5 Extensible Types Compliance Mask below.

4.4 Choosing the Right Data Representation

Extended CDR encoding 2 (XCDR2) is more efficient on the wire than Extended CDR encoding 1 (XCDR). For new applications, Extended CDR encoding 2 is the recommended data representation; however, if you need to keep compatibility and interoperability with old *Connext* applications (5.3.1 and below), you may have to continue using Extended CDR encoding 1.

DataReaders can be configured to receive data using both XCDR2 and XCDR. This way, a *DataReader* can still interoperate and receive data from old *Connext DataWriters* using XCDR, while receiving data from new *DataWriters* using XCDR2.

The opposite is not true. *DataWriters* can publish only one data representation. Therefore, if there is a requirement to receive data for a topic 'T' with old *Connext DataReaders*, you will have to continue to publish data for topic 'T' with XCDR representation on the new *DataWriters* or use a bridge such as *Routing Service* to translate between XCDR and XCDR2.

4.5 Extensible Types Compliance Mask

By default, *Connext* data serialization is not fully compliant with Extended CDR encoding due to bugs when implementing the standard. Most of these bugs do not break functional correctness, but affect interoperability with other vendors who are compliant.

To make *Connext* compatible with the <u>OMG 'Extensible and Dynamic Topic Types for DDS' specification, version 1.3</u>, use the Extensible Types compliance mask. This mask allows you to set and unset serialization features in order to be compatible with the specification or to allow backward compatibility with previous *Connext* releases (and not be compatible with the specification).

Modify the compliance mask using the environment variable NDDS_XTYPES_COMPLIANCE_ MASK or the Modern C++ function **rti::config::compliance::set_xtypes_mask()**, also available in Traditional C++ and C.

Note: For the Java, C#, and Python APIs, you must use the environment variable; APIs for modifying the compliance mask are not available in these languages.

There are two defined masks that you can set as the default mask:

• **rti::config::compliance::default_mask()** (0x000000C). This mask is enabled by default and is not compliant with the specification.

• **rti::config::compliance::vendor()** (0x0000009). This mask is fully compliant with the specification.

You can also set and unset specific bits of the mask to enable or disable different serialization features:

- rti::config::compliance::dheader_in_non_primitive_collections() (0x0000001)
 - When this bit is set, the serialization of sequences and arrays with non-primitive members includes a DHEADER.
 - This bit only applies to XCDR2 encapsulation.
 - To be compatible with the specification, this bit must be set.
 - This bit is unset by default.
- rti::config::compliance::enum_as_primitive_in_collections() (0x0000002)
 - When this bit is set, enums are considered primitive types in collection types, meaning that a DHEADER will not be added to collections of enums if this bit is set.
 - This bit only applies to XCDR2 encapsulation.
 - To be compatible with the specification, this bit must be unset.
 - This bit is unset by default.
- rti::config::compliance::parameter_length_with_padding() (0x00000004)
 - When this bit is set, the length of a member header in a mutable type member or an optional member includes the added padding that may follow the serialized member.
 - This bit only applies to XCDR (not XCDR2) encapsulation.
 - To be compatible with the specification, this bit must be unset.
 - This bit is set by default.
- rti::config::compliance::encapsulation_options_with_padding() (0x0000008):
 - When this bit is set, *Connext* will set the padding bits in the options field of the encapsulation header of a serialized payload.
 - This bit applies to both XCDR and XCDR2.
 - The bit only applies to *DataWriters*.
 - To be compatible with the specification, this bit must be set.
 - The bit is set by default.
 - Not setting this bit may expose your application to bug CORE-9042 (see "What's Fixed in 7.3.0" (the Data Corruption section) in the <u>RTI Connext Core Libraries Release Notes</u>), in

which a *DataReader* on a *Topic* using an appendable type may receive samples with an incorrect value.

- Setting this bit will lead to a *Connext Professional DataWriter* not matching a *Connext Micro/Cert DataReader* if the following is true:
 - The *Professional DataWriter* is using XCDR2, or, if it is using XCDR, the *Professional DataWriter* type is not mutable.
 - Either of the following is true:
 - The *Professional DataWriter* type finishes with an optional member when using XCDR2. For example:

```
struct Foo {
    long m1;
    @optional long m2;
};
```

Another example:

```
struct Bar {
    long m1;
    @optional long m2;
};
struct Foo {
    long m1;
    Bar m2;
};
```

Or:

• The *Professional DataWriter* type finishes with a member with less than a 4-byte alignment (for example, a short or octet). For example:

```
struct Foo {
    long m1;
    short m2;
};
```

Another example:

```
struct Bar {
    long m1;
    short m2;
};
struct Foo {
    long m1;
    Bar m2;
};
```

If the last member of the type is an array or sequence, this condition (finishing with a member with less than a 4-byte alignment) applies to the element type of the sequence or array.

The *Micro/Cert* versions affected by this compatibility problem when this bit is set are 2.4.12.z and lower, 2.4.13.1, 2.4.13.2, 2.4.13.3, 2.4.13.4, 2.4.13.5, 2.4.14.0, 2.4.14.1, 2.4.15.1, and 3.x.y.z.

The mask will affect the data serialization and deserialization of the following:

- DataReaders and DataWriters (for DomainParticipants created after the mask is set)
- The rti::topic::from_cdr_buffer() and rti::topic::to_cdr_buffer() functions
- FlatData builders

In general, applications should only set the mask once before calling any other Connext API.

The environment variable will be automatically loaded when the *DomainParticipantFactory* is created. If you need to load it before that, use the Modern C++ function **rti::config::compliance::load_compliance_masks()**, also available in Traditional C++ and C.

The format of the environment variable is an unsigned integer, which can be in HEX notation. For example: 0x00000001.

To obtain the current value of the compliance mask, use the function **rti::config::compliance::get_xtypes_mask()**.

For more information on the compliance mask, see the Compliance Configuration section of the API Reference (for example, in Modern C++, select Modules > RTI Connext API Reference > General Utilities and Compliance Configuration > Compliance Configuration > rti::- config::compliance::XTypesMask).

Note: The **rti::config::compliance::dheader_in_non_primitive_collections()** (0x00000001) bit also configures the FlatData language binding to be compliant with Extended CDR encoding version 2 (XCDR2), but with a limitation: the compliant encoding is applied to arrays and sequences of mutable types, but not final types. The serialization of final types containing arrays of non-primitive types in the FlatData language binding is not compliant with XCDR2 even if the bit is set.

4.5.1 Setting the Mask for Specific Connext Endpoints

To configure the behavior of the Extensible Types compliance mask for only specific endpoints (*DataWriters* and *DataReaders*), set the property **dds.xtypes.compliance_mask** on the endpoint or the *DomainParticipant* that owns the endpoint. When set on the *DomainParticipant*, the mask applies to all the endpoints created by the *DomainParticipant*.

The only bit supported in the mask set via the property is the **rti::config::compliance::encapsulation_ options_with_padding()** bit. All other bits are ignored. The value set using the property supersedes the value set using the **rti::config::compliance::set_xtypes_mask()** and the environment variable NDDS_ XTYPES_COMPLIANCE_MASK.

The value of the property **dds.xtypes.compliance_mask** is an unsigned integer, which can be in HEX notation. For example: 0x00000001.

Chapter 5 Type Representation

The type representation specifies the ways in which a type can be externalized so that it can be stored in a file or sent over the network.

The <u>OMG 'Extensible and Dynamic Topic Types for DDS' specification, version 1.3</u> describes four different type representations: IDL, TypeObject, XML, and XSD.

5.1 TypeObject and TypeCode Type Representation

Earlier versions of *Connext* (4.5f and lower) used TypeCodes as the wire representation to communicate types over the network and the TypeCode API to introspect and manipulate the types at run time.

The Extensible Types specification uses TypeObjects as the wire representation and the DynamicType API to introspect and manipulate the types. Types are propagated by serializing the associated TypeObject representation.

This release does not enable TypeCode propagation by default, but to maintain backward compatibility with previous releases it can be enabled; see the section, "TypeCode information is not sent by default" in the *Migration Guide* on the RTI Community Portal (<u>https://-</u> <u>community.rti.com/documentation</u>). Support for the TypeCodes feature may be discontinued in future releases.

Connext 5.x and higher supports TypeObjects v1 as the wire representation. (TypeObjects v2, which were introduced in Extensible and Dynamic Topic Types for DDS 1.2, are not supported.)

In this release, only Modern C++ supports the DynamicType API to introspect the types at runtime. Other language bindings must use the TypeCode API.

You can introspect the discovered type independently of the wire format by using the **type_code** member in the PublicationBuiltinTopicData and SubscriptionBuiltinTopicData structures for all language bindings but Modern C++. In Modern C++, the type information can be accessed using the **type()** or **get_type_no_copy()** accessors.

One important limitation of using TypeCodes as the wire representation is that their serialized size is limited to 65 KB. This is a problem for services and tools that depend on the discovered types, such as *RTI Routing Service*. With the introduction of TypeObjects, this limitation is removed since the size of the serialized representation is not bounded.

To summarize:

	Connext 5.x and Higher	Connext 4.5f and Earlier
Wire Representation	TypeObjects or TypeCodes (for backwards compatibility)	TypeCodes
For Introspection at Run Time	TypeCode API (DynamicType API for Modern C++)	TypeCode API
Maximum Size of Serialized Representation	When using TypeObjects: Unbounded When using TypeCodes: 65 KB	65 KB

5.1.1 TypeObject Resource Limits

Table 5.1 TypeObject Fields in DomainParticipantResourceLimitsQosPolicy lists fields in the DomainParticipantResourceLimitsQosPolicy that control resource utilization when the TypeObjects in a *DomainParticipant* are stored and propagated.

Note that memory usage is optimized; only one instance of a TypeObject will be stored, even if multiple local or remote *DataReaders* or *DataWriters* use it.

Table 5.1 TypeObject Fields in DomainParticipantRe	esourceLimitsQosPolicy
--	------------------------

Туре	Field	Description
DDS_ Long	type_object_ max_serialized_ length	The maximum length, in bytes, that the buffer to serialize a TypeObject can consume. This parameter limits the size of the TypeObject that a DomainParticipant is able to propagate. Since TypeObjects contain all of the information of a data structure, including the strings that define the names of the members of a structure, complex data structures can result in TypeObjects larger than the default maximum of 8192 bytes. This field allows you to specify a larger value. Cannot be UNLIMITED. Default: 8192
DDS_ Long	type_object_ max_deseri- alized_length	The maximum number of bytes that a deserialized TypeObject can consume. This parameter limits the size of the TypeObject that a DomainParticipant is able to store. Default: UNLIMITED
DDS_ Long	deserialized_ type_object_dy- namic_al- location_ threshold	A threshold, in bytes, for dynamic memory allocation for the deserialized TypeObject. Above it, the memory for a TypeObject is allocated dynamically. Below it, the memory is obtained from a pool of fixed-size buffers. The size of the buffers is equal to this threshold. Default: 4096

The TypeObject is needed for type-assignability enforcement.

Since TypeObjects contain all of the information of a data structure, including the strings that define the names of the members of a structure, complex data structures can result in large TypeObjects that frequently require enabling asynchronous publication for discovery data.

To reduce bandwidth usage during discovery for large TypeObjects, *Connext* allows compressing the TypeObject information. Compression is enabled by default, and it can be configured using the QoS value **DDS_DiscoveryConfigQosPolicy::endpoint_type_object_lb_serialization_threshold**. For additional information, see the section "DISCOVERY_CONFIG QosPolicy" in the *RTI Connext Core Libraries User's Manual*.

By default, *Connext* 5.3.1 and lower propagated both the pre-standard TypeCode and the TypeObject. *Connext* 6.0.0 and higher only propagates TypeObjects by default. You can change this behavior:

To propagate TypeObject only (default):	Set type_code_max_serialized_length = 0
To propagate TypeCode only:	Set type_object_max_serialized_length = 0
To propagate none:	Set type_code_max_serialized_length = 0 and type_object_max_serialized_length = 0
To propagate both:	Use the default value of type_object_max_serialized_length, and change type_code_max_serialized_length from 0 to the de- sired length. Modify these values if the type size requires.

5.2 XML and XSD Type Representations

The XML and XSD type-representation formats available in *Connext* formed the basis for the DDS-XTypes specification of these features.

The XML format is compatible with the format described in the XTypes specification.

The XSD format, however, has not been completely updated to the new standard format. For example, in *Connext*, built-in annotations are applied using comments, whereas in the XTypes specification they are applied using <xsd:annotation>.

For additional information on how to apply built-in annotations using XSD Type Representation in *Connext* see the section "Creating User Data Types with XML Schemas (XSD)" in the *RTI Connext Core Libraries User's Manual*.

For additional information on how to apply built-in annotations using XSD Type Representation in the XTypes specification, see the section "XSD Type Representation" in the <u>OMG 'Extensible and</u> Dynamic Topic Types for DDS' specification, version 1.3.

Chapter 6 TypeCode API Changes

As described in Type Representation (Chapter 5 on page 45), in *Connext* 5.x and higher, only Modern C++ supports the DynamicType API described in the Extensible Types specification. For other language bindings, user applications can continue to use the TypeCode API to introspect the types at runtime.

The TypeCode API includes two operations to retrieve the extensibility kind of a type and the ID of a member:

- DDS_TypeCode_extensibility_kind()
- DDS_TypeCode_member_id()

The value of the following annotations currently cannot be accessed using the TypeCode API: @default, @default_literal, @range, @min, @max.

For information on these operations, see the API Reference HTML documentation (open **ReadMe.html**¹ and select the API for your language, then select **Modules, DDS API Reference, Topic Module, Type Code Support, DDS_TypeCode**).

^[0]

¹After installing Connext, you will find ReadMe.html in the ndds.<version> directory.

Chapter 7 DynamicData API

Connext 5.x and higher does not currently support the DynamicData API described in the Extensible Types specification. User applications should continue using the traditional DynamicData API.

The traditional DynamicData API has been extended to support optional members (see 3.2.2.5 Using Optional Member with DynamicData on page 29).

The traditional API does not currently support setting/getting the value of a DynamicData sample using member IDs as defined in the Extensible types specification. The member values of the following types should be accessed using the member name:

- Unions
- Struct
- Valuetypes

Although it is possible to use the **member_id** field in the get/set operations provided by the DynamicData API, the meaning of the ID in the API is not compliant with the member ID described in the Extensible Types specification.

For example, in the Extensible Types specification, the members of a union are identified by both the case values associated with them and their member IDs. When using the DynamicData API to set/get the value of a union member, the **member_id** parameter in the APIs corresponds to the case value of the member instead of the member ID.

Chapter 8 ContentFilteredTopics

Writer-side filtering using the built-in filters (SQL and STRINGMATCH) is supported as long as the filter expression contains members that are present in both the *DataReader's* type and the *DataWriter's* type. For example, consider the following types:

DataWriter:

```
struct MyBaseType {
    int32 x;
};
```

DataReader:

```
struct MyDerivedType : MyBaseType {
    public int32 y;
};
```

If the *DataReader* creates a ContentFilteredTopic with the expression "x>5", the *DataWriter* will perform writer-side filtering since it knows how to find x in the outgoing samples.

If the *DataReader* creates a ContentFilteredTopic with the expression "x>5 and y>5" the *DataWriter* will not do writer side filtering since it does not know anything about "y". Also, when the *DataWriter* tries to compile the filter expression from the *DataReader*, it will report an error such as the following:

```
DDS_TypeCode_dereference_member_name:member starting with [y > ] not found
PRESParticipant_createContentFilteredTopicPolicy:content filter compile error 1
```

To learn how to use optional members in filter expressions, see 3.2.2.6 Using Optional Members in SQL Filter Expressions on page 31.

Chapter 9 RTI Spy

RTI Spy, rtiddsspy, includes limited support for Extensible Types:

- *rtiddspy* will automatically create a *DataReader* for each version of a type discovered for a topic. In *Connext* 5.x and higher, it is not possible to associate more than one type to a topic within a single *DomainParticipant*, therefore each version of a type will require its own *DomainParticipant*.
- The TypeConsistencyEnforcementQosPolicy's **kind** in each of the *DataReaders* created by *rtiddsspy* is set to DISALLOW_TYPE_COERCION. This way, a *DataReader* will only receive samples from *DataWriters* with the same type, without doing any conversion.
- The **-printSample** option will print each of the samples using the type version of the original publisher.

For example:

```
struct A {
    int32 x;
};
struct B {
    int32 x;
    int32 y;
};
```

Let's assume that we have two *DataWriters* of *Topic* "T" publishing type "A" and type "B" and sending TypeObject information. After we start *Spy*, we will see output like this:

```
RTI Connext DDS Spy built with DDS version:
rtiddsspy is listening for data, press CTRL+C to stop it.
19:25:56 New writer from 10.0.2.15 : topic="Example A" type="A"
name="spydemoDataWriter"
19:25:56 New writer from 10.0.2.15 : topic="Example B" type="B"
name="spydemoDataWriter"
```

```
19:26:00 New data
                           from 10.0.2.15
                                                 : topic="Example A" type="A"
x: 1
19:26:00 New data
                           from 10.0.2.15
                                                 : topic="Example B" type="B"
x: 2
y: 3
19:26:04 New data
                           from 10.0.2.15
                                                 : topic="Example A" type="A"
x: 2
19:26:04 New data
                           from 10.0.2.15
                                                 : topic="Example B" type="B"
x: 4
y: 5
```

9.1 Type Version Discrimination

Rtiddsspy uses the rules described in 2.3.1 Rules For Type-Consistency Enforcement on page 14 to decide whether or not to create a new *DataReader* when it discovers a *DataWriter* for a topic "T".

For *DataWriters* created with previous *Connext* releases (4.5f and lower), *rtiddsspy* will select the first *DataReader* with a registered type name equal to the discovered registered type name, since *DataWriters* created with previous releases do not send TypeObject information.

Chapter 10 Compatibility with Previous Releases

For important information about compatibility issues when communicating with applications using an older (5.x) version of *Connext*, please see the following documentation:

- If you are upgrading to 7.3.0 from a release older than 5.3.1, please first see this chapter in the *Connext Core Libraries Getting Started Guide Addendum for Extensible Types* for 5.3.1. Then see the *Migration Guide* on the RTI Community Portal (<u>https://community.rti.com/documentation</u>) for migration issues related to upgrading from 5.3.1 to 7.3.0.
- If you are upgrading to 7.3.0 from 5.3.1, please see the *Migration Guide* on the RTI Community Portal (<u>https://community.rti.com/documentation</u>).